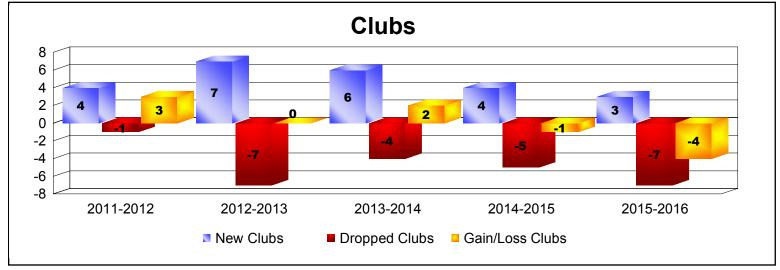
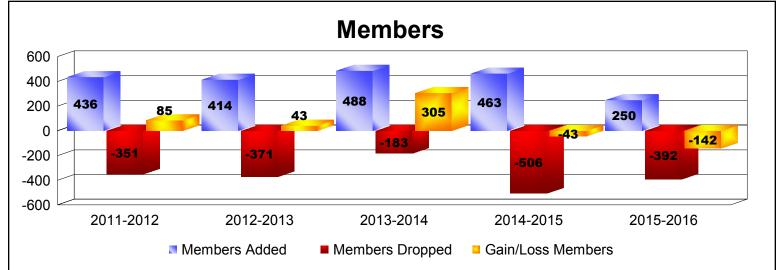
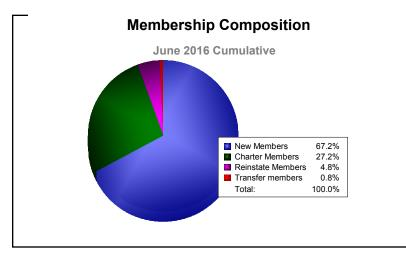
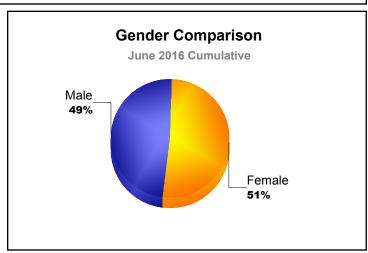
District 301D2 As of June 2016 Cumulative

Year	New Clubs	Dropped Clubs	Gain/ Loss Clubs	New Members	Charter Members	Reinstate Members	Transfer Members	Total Member Added	Total Members Dropped	Gain/ Loss Members
2011-2012	4	-1	3	210	97	127	2	436	-351	85
2012-2013	7	-7	0	221	157	26	10	414	-371	43
2013-2014	6	-4	2	256	204	26	2	488	-183	305
2014-2015	4	-5	-1	338	101	20	4	463	-506	-43
2015-2016	3	-7	-4	168	68	12	2	250	-392	-142
Average	5	-5	0	239	125	42	4	410	-361	50









MBR0065 Page 1 of 1 9/15/2016 10:47:02AM